Glass Passivated 3 Phase Bridge Rectifier





Features

- · Glass passivated chip, high reliability
- Low forward voltage drop
- Insulation voltage 2500V
- · Small size and light weight
- Small thermal resistance, high thermal conductivity, low temperature rise

Applications

- · Power supply of DC equipment
- Input rectifier for PWM converter
- · DC motor

Maximum Ratings And Electrical Characteristics

Rating at 25°C ambient temperature unless otherwise specified. Single phase, half wave, 60Hz, resistive or inductive load. For capacitive load, derate current by 20%

Voltage Ratings						
Characteristics	Symbol	SGBJ5008	SGBJ5010	SGBJ5012	SGBJ5016	Unit
Peak Repetitive Voltage	Vrrm	800	1000	1200	1600	V
Peak Non-Repetitive Reverse Voltage	Vrsm	900	1100	1300	1700	
Forward Conduction						
Characteristics	Symbol	SGBJ50 Series			Unit	
Maximum Average Forward Rectified Current @Tc = 110°C	lf(AV)	50				A
Peak Forward Surge Current t=8.3ms at 60Hz	IFSM	450				
I2t Rating for fusing	I ² t	840			A ² S	
Maximum Forward Voltage drop per element at 17.5A Peak	VF	1.1			V	
Reverse peak current VR=VRRM@TJ=25°C VR=VRRM@TJ=150°C	lr	5 3			μA mA	
RMS Isolation Voltage from Case to Lead	Viso	2500			V	
Typical Thermal Resistance (Note1)	Rejc	0.8			°C/W	
Mounting torque M3	Md	0.8			N.m	
Weight	Wt	10			g	
Thermal Characteristics	-					
Operating Temperature Range	TJ	-55 to +150			°C	
Storage Temperature Range	Tstg					

Notes: 1. Thermal resistance junction to case.

2. The typical data above is for reference only

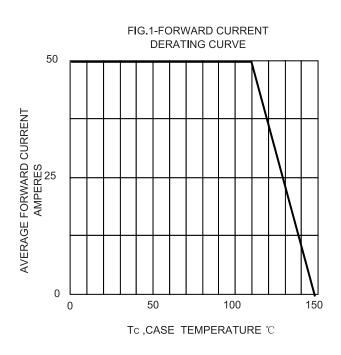
www.element14.com www.farnell.com www.newark.com

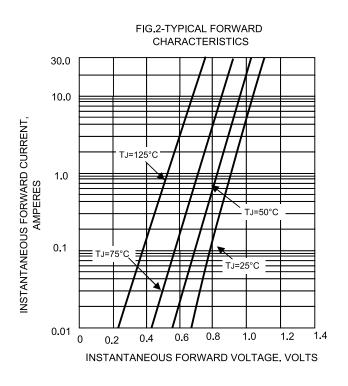


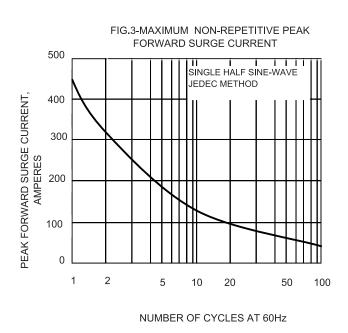
Glass Passivated 3 Phase Bridge Rectifier

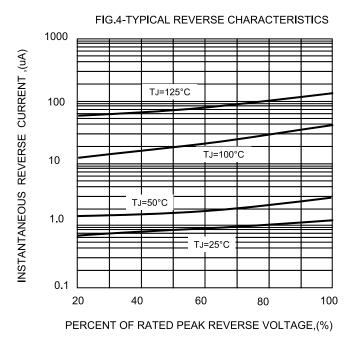


Rating and Characteristic Curves









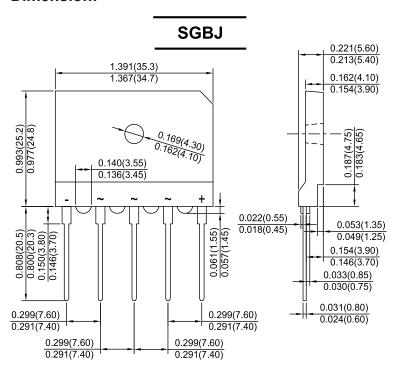
www.element14.com www.farnell.com www.newark.com



Glass Passivated 3 Phase Bridge Rectifier



Dimension:



Dimensions: Inches (Millimetres)

Part Number Table

Description	Part Number	
Three Phase Bridge Flat Type 50A 800V SGBJ Package	SGBJ5008	
Three Phase Bridge Flat Type 50A 1000V SGBJ Package	SGBJ5010	
Three Phase Bridge Flat Type 50A 1200V SGBJ Package	SGBJ5012	
Three Phase Bridge Flat Type 50A 1600V SGBJ Package	SGBJ5016	

Important Notice: This data sheet and its contents (the "Information") belong to the members of the Premier Farnell group of companies (the "Group") or are licensed to it. No licence is granted for the use of it other than for information purposes in connection with the products to which it relates. No licence of any intellectual property rights is granted. The Information is subject to change without notice and replaces all data sheets previously supplied. The Information supplied is believed to be accurate but the Group assumes no responsibility for its accuracy or completeness, any error in or omission from it or for any use made of it. Users of this data sheet should check for themselves the Information and the suitability of the products for their purpose and not make any assumptions based on information included or omitted. Liability for loss or damage resulting from any reliance on the Information or use of it (including liability resulting from negligence or where the Group was aware of the possibility of such loss or damage arising) is excluded. This will not operate to limit or restrict the Group's liability for death or personal injury resulting from its negligence. Multicomp is the registered trademark of the Group. © Premier Farnell Limited 2016.

www.element14.com www.farnell.com www.newark.com

