

Descripon

This monolithic integrated circuit is an adjustable 3-terminal positive voltage regulator designed to supply more than 1.5A of load current with an output voltage adjustable over a 1.2 to 37V.

It employs internal current limiting, thermal shut-down and safe area compensation.

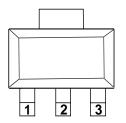
Features

- Internal thermal overload protection
- Internal short circuit current limiting
- Output transistor safe operating area compensation

Pin Configuration

SOT-223(SOT-223-3)

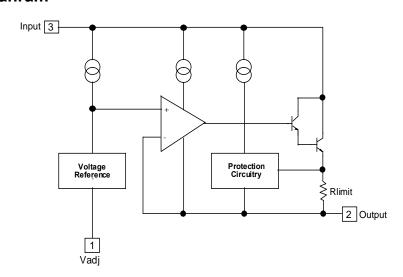




Pin Cescription

PIN No.	Name	Functions Description
1	ADJ	Adjustable
2	V_{OUT}	Output Voltage
3	V _{IN}	Input Voltage

Internal Internal Bock Diahram





Absolute Maximum Ratings

Symbol	Parameter	Value	Units
V _I -V _O	Input-Output Voltage Differential	40	V
T _{LEAD}	Lead Temperature	230	$^{\circ}$
P _D	Power Dissipation	Internally limited	W
TJ	Operating Junction Temperature Range	0~125	${\mathfrak C}$
T _{stg}	Storage Temperature Range	-55~125	${\mathbb C}$
ΔV _O /ΔΤ	Temperature Coefficient of Output Voltage	±0.02	%/℃

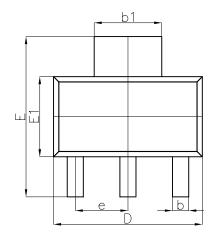
Electrical Characteristics

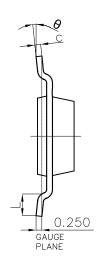
 $(V_O - V_I = 5V, I_O = 0.5A, 0°C \leq T_J \leq +125°C, I_{MAX} = 1.5A, P_{DMAX} = 20W, unless \ otherwise \ specified)$

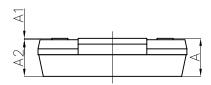
Parameter	Symbol	Test conditions	MIN	TYP	MAX	UNIT
Line Regulation(note1)	R _{line}	T _A =25°C 3V≤V _I -V _O ≤40V		0.01	0.04	%/V
		3V≤V _I -V _O ≤40V 0.02		0.07		
Load Regulation(note1)	R_{load}	T _A =25°C, 10mA≤I _O ≤I _{MAX} V _O <5V V _O ≥5V		18 0.4	25 0.5	mV
Load Regulation(note 1)	Noad	10mA≤I _O ≤I _{MAX} V _O <5V V _O ≥5V		40 0.8	70 1.5	%V ₀
Adjustable Pin Current	I_{ADJ}	-		46	100	
Adjustable Pin Current Change	ΔI_{ADJ}	$3V \le V_I - V_O \le 40V$ $10mA \le I_O \le I_{MAX}, P_D \le P_{MAX}$		2.0	5	μA
Reference Voltage	V_{REF}	$3V \le V_{IN} - V_O \le 40V$ $10mA \le I_O \le I_{MAX}, P_D \le P_{MAX}$	1.20	1.25	1.30	V
Temperature Stability	ST_T	-		0.7		%/ V _O
Minimum Load Current to Maintain Regulation	$I_{L(MIN)}$	V _I -V _O =40V		3.5	12	mA
Maximum Output Current	I _{O(MAX)}	V _I -V _O ≤15V, P _D ≤P _{MAX} V _I -V _O ≤40V, P _D ≤P _{MAX} Ta=25°C	1.0	2.2 0.3		А
RMS Noise,% of V _{OUT}	e _N	T _A =25°C,10Hz≤f≤10KHz		0.003	0.01	%/ V _O
Ripple Rejection	RR	Vo=10V, f =120Hz without C_{ADJ} 6 C_{ADJ} =10μF(note2)		60 75		dB
Long-Term Stability,T _J =T _{HIGH}	ST	T _A =25°C for end point mesasurements,1000HR		0.3	1	%
Thermal Resistance Junction to case	$R_{ heta JC}$	-		5		°C/W



SOT-223(SOT-223-3) Package Information







Symbol	Dimensions In Millimeters		Dimensions In Inches		
Symbol	Min.	Max.	Min.	Max.	
Α		1.800		0.071	
A1	0.020	0.100	0.001	0.004	
A2	1.500	1.700	0.059	0.067	
b	0.660	0.840	0.026	0.033	
b1	2.900	3.100	0.114	0.122	
С	0.230	0.350	0.009	0.014	
D	6.300	6.700	0.248	0.264	
E	6.700	7.300	0.264	0.287	
E1	3.300	3.700	0.130	0.146	
е	2.300(BSC)		0.091(BSC)		
L	0.750		0.030		
θ	0°	10°	0°	10°	



Attention

- Any and all HUA XUAN YANG ELECTRONICS products described or contained herein do not have specifications that can handle applications that require extremely high levels of reliability, such as life-support systems, aircraft's control systems, or other applications whose failure can be reasonably expected to result in serious physical and/or material damage. Consult with your HUA XUAN YANG ELECTRONICS representative nearest you before using any HUA XUAN YANG ELECTRONICS products described or contained herein in such applications.
- HUA XUAN YANG ELECTRONICS assumes no responsibility for equipment failures that result from using products at values that exceed, even momentarily, rated values (such as maximum ratings, operating condition ranges, or other parameters) listed in products specifications of any and all HUA XUAN YANG ELECTRONICS products described or contained herein.
- Specifications of any and all HUA XUAN YANG ELECTRONICS products described or contained herein stipulate the performance, characteristics, and functions of the described products in the independent state, and are not guarantees of the performance, characteristics, and functions of the described products as mounted in the customer's products or equipment. To verify symptoms and states that cannot be evaluated in an independent device, the customer should always evaluate and test devices mounted in the customer's products or equipment.
- HUA XUAN YANG ELECTRONICS CO.,LTD. strives to supply high-quality high-reliability products. However, any and all semiconductor products fail with some probability. It is possible that these probabilistic failures could give rise to accidents or events that could endanger human lives, that could give rise to smoke or fire, or that could cause damage to other property. When designing equipment, adopt safety measures so that these kinds of accidents or events cannot occur. Such measures include but are not limited to protective circuits and error prevention circuits for safe design, redundant design, and structural design.
- In the event that any or all HUA XUAN YANG ELECTRONICS products(including technical data, services) described or contained herein are controlled under any of applicable local export control laws and regulations, such products must not be exported without obtaining the export license from the authorities concerned in accordance with the above law.
- No part of this publication may be reproduced or transmitted in any form or by any means, electronic or mechanical, including photocopying and recording, or any information storage or retrieval system, or otherwise, without the prior written permission of HUA XUAN YANG ELECTRONICS CO.,LTD.
- Information (including circuit diagrams and circuit parameters) herein is for example only; it is not guaranteed for volume production.

 HUA XUAN YANG ELECTRONICS believes information herein is accurate and reliable, but no guarantees are made or implied regarding its use or any infringements of intellectual property rights or other rights of third parties.
- Any and all information described or contained herein are subject to change without notice due to product/technology improvement, etc. When designing equipment, refer to the "Delivery Specification" for the HUA XUAN YANG ELECTRONICS product that you intend to use.