

Ordering Table — Washable Toggle Switches

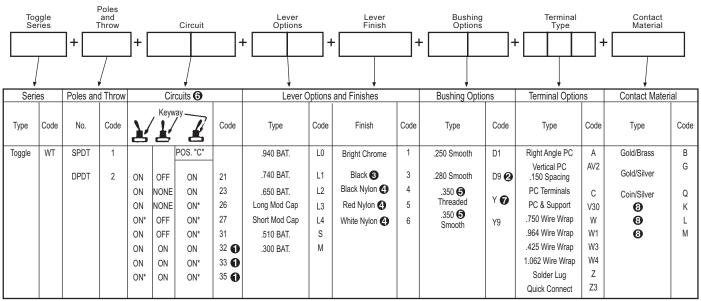
Designed to be wave soldered along with other Printed Circuit Board Components and withstand associated cleaning processes.

HOW TO ORDER YOUR DESIGN (Bold Face Type indicates items normally in Distributor Stock)

Following the table from left to right, the designer is able to specify the options wanted. The options are described and illustrated on The following pages.

To determine a part number select the options desired and fill in the boxes in the selection guides illustrated below.

WashableToggle Switch Selection Guide



*Momentary Contact

2 Pole Only.2 Subtract .030 from lever length when using this bushing.

Available on S and M lever options only.

Available only with L3 and L4 lever options only.

Available only with L5 and L4 level options only

Subtract .100 from lever length when using these bushings.

G Refer to page 59 for construction detail, wiring and electrical diagrams.

Not available on A, AV2, V30 terminal options.

③ Same as B, G and Q respectively except terminals brass with tin nickel alloy over nickel plate. Consult plant for availability.

EXAMPLES:

WT123M1D9AB = SPDT toggle switch with an ON-NONE-ON circuit, .270" long lever (see note 2 above) with a bright chrome finish, .280" smooth bushing right angle P.C. terminals with gold/brass contacts.

WT232S1D1V30G = DPDT toggle switch with an ON-ON-ON circuit, .510" long lever with a bright chrome finish, .250" smooth bushing, P.C. terminals with support bracket and gold/silver contacts.

SPECIFICATIONS:

Contact Ratings -

Letter codes G and Q — 6 amp at 125 VAC, 3 amp @ 250 VAC or 6 amp at 28 VDC resistive.

Letter codes B and G $\,$ – 0.5 volt amp (VA) maximum @ 28 V maximum (AC or DC).

Life Under Load — 60,000 make-and-break cycles — resistive load only.

Initial Contact Resistance — 10 milliohms maximum 3 VDC, 100 ma for both silver and gold plated contacts.

Insulation Resistance — 1,000 megohms, min.

Dielectric Strength — 1,000 volts rms at sea level.

Operating Temperature — -30 degrees C to 65 degrees C.

MATERIALS:

Base & Bushing — Thermoplastic high temperature (UL 94V-O).

Lever (toggle) — Brass, chrome plated.

Support brackets — Brass or steel tin plated.

Switching Contacts and Rockers -

Letter Code B — gold/nickel/brass Letter Code G — gold/nickel/silver Letter Code Q — Coin silver

Center Terminal

Letter Codes B and G — Gold flash/nickel/brass Letter Code Q — Silver plated brass.

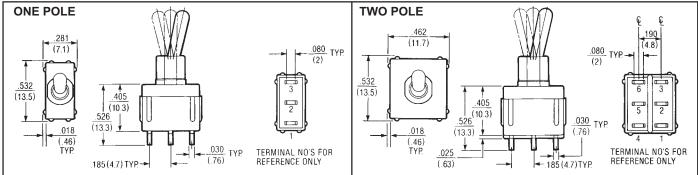
Hardware — See pages 55-57.



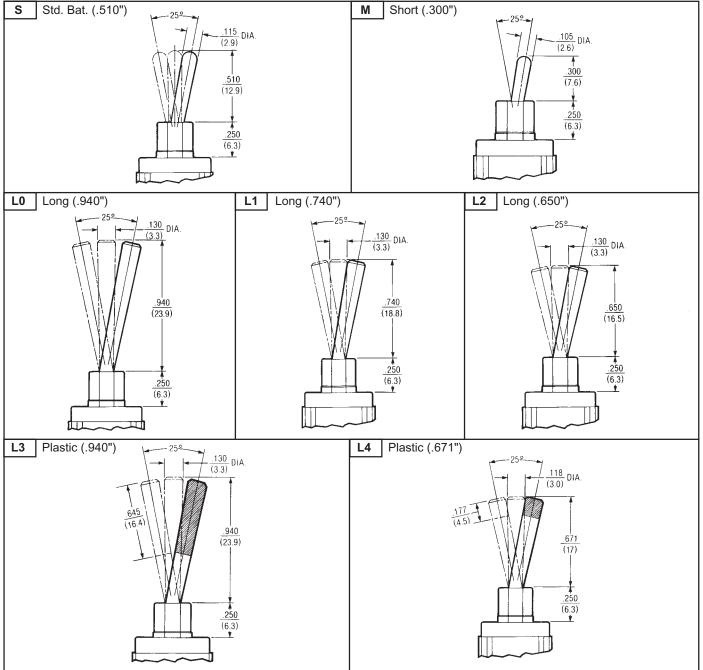
MINIATURE SWITCHES

Washable Toggle Switches — Base Dimensions and Lever Options

APPROXIMATE BASE DIMENSIONS



TOGGLE LEVER OPTIONS

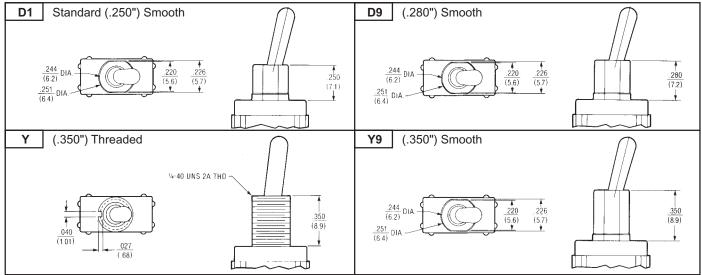




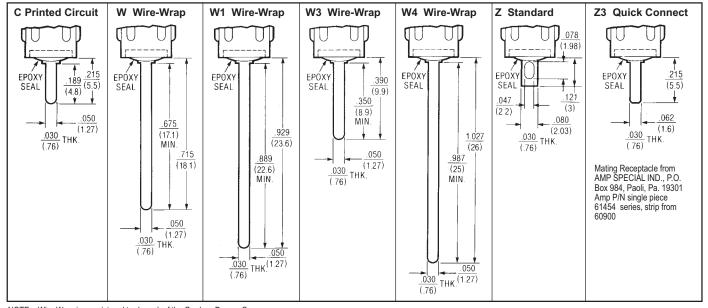
MINIATURE SWITCHES

Washable Toggle Switches



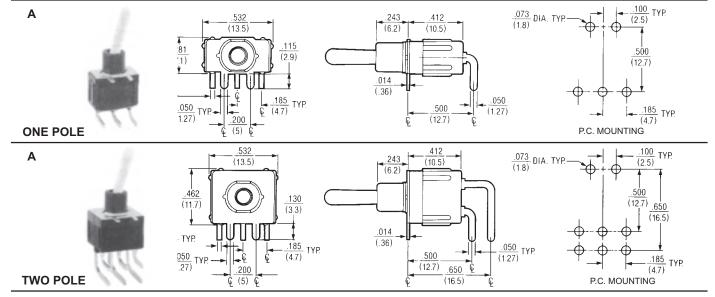


TERMINATION OPTIONS



NOTE: Wire-Wrap is a registered trademark of the Gardner-Denver Company.







MINIATURE SWITCHES

Washable Toggle Switches

TERMINATION & MOUNTING OPTIONS — Contd.

