Features

Unregulated Converter

- Medical grade DC/DC converter
- 250VAC working, 2MOPP
- 5.2kVDC isolation for 250VAC working voltage
- -40°C up to +90°C operating temperature
- 3rd Ed. safety and 4th. Ed. EMC

Description

The REM1 complements the existing board-mount REM3, REM6 and REM10 series by offering a 1W medical grade unregulated DC/DC converter in a more compact SIP7 package. The REM1 features reinforced 5.2kVDC/1 minute isolation and 2MOPP/250VAC working voltage. The REM1 is available with 3.3, 5, 12, 15 or 24V inputs and offers 3.3, 5 or 12V outputs with up to 85% efficiency. The operating temperature range is -40°C up to +90°C. The converter is Class B EMC and 60601-1-2 (4th Ed.) medical EMC certified using a simple external LC filter. The converters are fully certified to CB, IEC/EN and ANSI/AAMI 60601 third edition safety standards, RoHS2+ (10/10) and REACH and come with a 5 year warranty.

Selection Guide	e				
Part Number	nom. Input Voltage [VDC]	Output Voltage [VDC]	Output Current [mA]	Efficiency typ. ⁽¹⁾ [%]	Max. Capacitive Load ⁽²⁾ [µF]
REM1-3.33.3S	3.3	3.3	303	78	2200
REM1-3.305S	3.3	5	200	81	2200
REM1-3.312S	3.3	12	84	85	470
REM1-053.3S	5	3.3	303	79	2200
REM1-0505S	5	5	200	80	2200
REM1-0512S	5	12	84	84	470
REM1-123.3S	12	3.3	303	78	2200
REM1-1205S	12	5	200	81	2200
REM1-153.3S	15	3.3	303	77	2200
REM1-1505S	15	5	200	81	2200
REM1-243.3S	24	3.3	303	76	2200
REM1-2405S	24	5	200	80	2200

Notes:

Note1: Efficiency tested by nominal input and full load at +25°C ambient Note2: Max Cap Load tested by nominal input and full resisitive load

Specifications (measured @ Ta= 25°C, nominal input voltage, full load and after warm-up)

BASIC CHARACTERISTICS				
Parameter	Condition	Min.	Тур.	Max.
Internal Input Filter				capacitor
Input Voltage Range			±10%	
Maximum Reverse Voltage				OVDC
	3.3VDC			40mA
	5VDC			25mA
Quiescent Current	nom. Vin= 12VDC			12mA
	15VDc			10mA
	24VDC			7mA
	continued on next p	age		



1 Watt SIP7 Single Output

RECO

DC/DC Converter















IEC/EN60601-1 certified ANSI/AAMI ES60601-1 certified EN62368-1 certified IEC/EN60601-1-2 EN55011 **CB** Report



Series

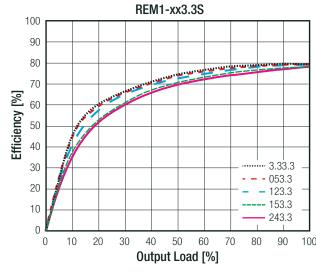
Specifications (measured @ Ta= 25°C, nominal input voltage, full load and after warm-up)

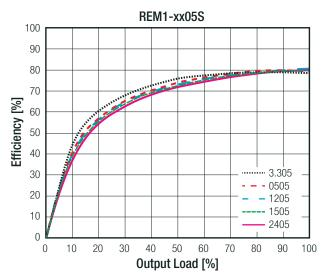
Parameter	Condition	Min.	Тур.	Max.
Internal Operating Frequency			40kHz	
Minimum Load			0%	
Output Ripple and Noise (3)	20MHz BW			75mVp-p

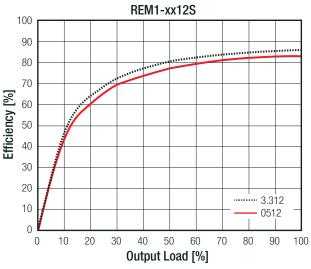
Notes:

Note3: Measurements are made with a 0.1µF MLCC across output. (low ESR)

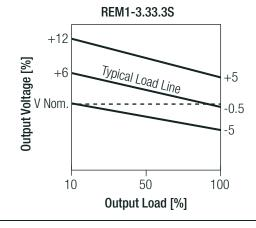
Efficiency vs. Load

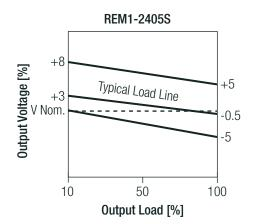






Tolerance Envelope





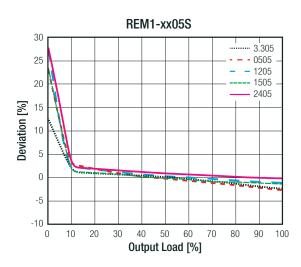


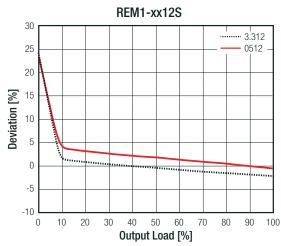
Series

Specifications (measured @ Ta= 25°C, nominal input voltage, full load and after warm-up)

REGULATIONS			
Parameter	Cond	dition	Value
Output Accuracy			±5% max.
Line Regulation	low line to hig	h line, full load	±1.2% typ. @ 1% of Vin
Load Regulation	10% to 100% load	3.3Vout and 5Vout 12Vout	8% typ. / 12% max. 5% typ. / 8% max.

Deviation vs. Load REM1-xx3.3S 30 3.33.3 **-** - 053.3 25 **-** 123.3 20 153.3 243.3 Deviation [%] 15 10 5 0 -5 -10 10 20 50 Output Load [%]





PROTECTIONS			
Parameter	Туре		Value
Isolation Voltage (4)	I/P to O/P	tested for 1 minute	5.2kVDC 4kVAC
Isolation Resistance			10GΩ min.
Isolation Capacitance			25pF typ.
Insulation Grade			reinforced
Means of Protection	250VAC \	working voltage	2MOPP
Medical Device Classification			built-in power supply
Creepage and Clearance			≥8mm

Notes:

Note4: For repeat Hi-Pot testing, reduce the time and/or the test voltage

Note5: Refer to local safety regulations if input over-current protection is also required. Recommended fuse: T1A slow blow type



Series

Specifications (measured @ Ta= 25°C, nominal input voltage, full load and after warm-up)

Condition	Value
without derating (see graph)	-40°C °C to +85°C
	105°C
	0.02%/K typ.
according to IEC/EN60601-1 accroding to IEC/EN62368-1	3000m 5000m
non-condensing	5% - 95% RH max.
	PD2
according to MIL-HDBK-217F, G.B. +25°C +85°C	18200 x 10 ³ hours 7500 x 10 ³ hours
	according to MIL-STD-202G standard
100 80 60 60 60 60 80 100 120 85 90 80 100 120 85 90 100 1	
	without derating (see graph) according to IEC/EN60601-1 accroding to IEC/EN62368-1 non-condensing according to MIL-HDBK-217F, G.B. +25°C +85°C 100 80 40 30 -40 -20 0 20 40 60 80 100 120

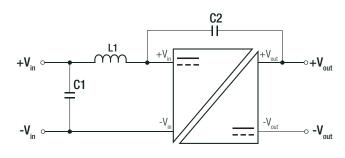
SAFETY AND CERTIFICATIONS			
Certificate Type (Safety)	Report / File Number	Standard	
Audio/video, information and communication technology equipment. Safety requirements (CB Scheme)	L0339m31-A-L	EN62368-1:2014	
Medical Electric Equipment, General Requirements for Saftey and Essential Performance	E314885-D1000-1/A0/C0-UL	ANSI/AAMI ES60601-1:2005/®2012 + A1:2012 + C1:2009/®2012 + A2:2010/®2012 CSA C22.2 No. 60601-1:14, 3rd Edition, 2014	
Medical Electric Equipment, General Requirements for Safety and Essential Performance	E314885-D1000-1/A0/C0-CB	IEC60601-1:2005 +AM1:2012 EN60601-1:2006 + A12:2014	
EAC	RU-AT.49.09571	TP TC 004/2011 TP TC 004/2011	
RoHS2+		RoHS-2011/65/EU + AM-2015/863	
EMC Compliance	Condition	Standard / Criterion	
Medical electrical equipment - Part 1-2: General requirements for basic safety		IEC60601-1-2:2014	
and essential performance - Collateral standard: Electromagnetic compatibility		EN60601-1-2:2015	
Industrial, scientific and medical equipment - Radio frequency disturbance characteristics - Limits and methods of measurement	with external filter	EN55011, 2009+A1:2010, Class B	
Industrial, scientific and medical equipment - Radio frequency disturbance	with external filter Air: ±15kV; Contact: ±8kV		
Industrial, scientific and medical equipment - Radio frequency disturbance characteristics - Limits and methods of measurement		EN55011, 2009+A1:2010, Class B	
Industrial, scientific and medical equipment - Radio frequency disturbance characteristics - Limits and methods of measurement ESD Electrostatic discharge immunity test	Air: ±15kV; Contact: ±8kV	EN55011, 2009+A1:2010, Class B IEC61000-4-2:2008, Criteria A	
Industrial, scientific and medical equipment - Radio frequency disturbance characteristics - Limits and methods of measurement ESD Electrostatic discharge immunity test Radiated, radio-frequency, electromagnetic field immunity test	Air: ±15kV; Contact: ±8kV 3V/m	EN55011, 2009+A1:2010, Class B IEC61000-4-2:2008, Criteria A IEC61000-4-3:2006+A2:2010, Criteria A	
Industrial, scientific and medical equipment - Radio frequency disturbance characteristics - Limits and methods of measurement ESD Electrostatic discharge immunity test Radiated, radio-frequency, electromagnetic field immunity test Fast Transient and Burst Immunity	Air: ±15kV; Contact: ±8kV 3V/m DC Port: ±2kV	EN55011, 2009+A1:2010, Class B IEC61000-4-2:2008, Criteria A IEC61000-4-3:2006+A2:2010, Criteria A IEC61000-4-4:2012, Criteria A	
Industrial, scientific and medical equipment - Radio frequency disturbance characteristics - Limits and methods of measurement ESD Electrostatic discharge immunity test Radiated, radio-frequency, electromagnetic field immunity test Fast Transient and Burst Immunity Surge Immunity	Air: ±15kV; Contact: ±8kV 3V/m DC Port: ±2kV DC Port: ±1kV	EN55011, 2009+A1:2010, Class B IEC61000-4-2:2008, Criteria A IEC61000-4-3:2006+A2:2010, Criteria A IEC61000-4-4:2012, Criteria A IEC61000-4-5:2014, Criteria B	



Series

Specifications (measured @ Ta= 25°C, nominal input voltage, full load and after warm-up)

EMC Filtering Suggestions according to EN55011



RECOM

Component List Class B

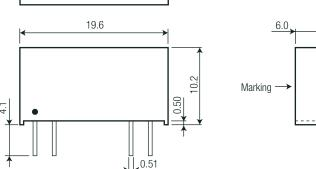
Input Voltage	C1	C2	L1
3.3VDC			
5VDC	4 7		22µH Choke
12VDC	4.7μF	470pF/6kVDC	
15VDC			
24VDC	2.2µF		47µH Choke

DIMENSION and PHYSICAL CHARACTERISTICS			
Parameter	Туре	Value	
	case	black plastic, (UL94 V-0)	
Material	potting	silicone (UL94 V-0)	
	PCB	FR4 (UL94 V-0)	
Dimension (LxWxH)		19.6 x 6.0 x 10.2mm	
Weight		2.6g typ.	

Dimension Drawing (mm)







embossed logo

Pin # Single 1 +Vin 2 -Vin 6 -Vout 7 +Vout

Tolerance: $xx.x = \pm 0.5mm$

Pin Connections

Recommended Footprint Detail $xx.xx = \pm 0.25$ mm Pin dimension: ± 0.1 mm ± 0.1 mm

0.25	Bottom View 1 2 6 7	2.54
2.0	6x2.54= 15.24	2.5

PACKAGING INFORMATION			
Parameter	Туре	Value	
Packaging Dimension (LxWxH)	tube	520.0 x 16.0 x 9.3mm	
Packaging Quantity		25pcs	
Storage Temperature Range		-55°C to +125°C	
Storage Humidtiy	non-condensing	95% RH max.	

Top View

The product information and specifications may be subject to changes even without prior written notice. The product has been designed for various applications; its suitability lies in the responsibility of each customer. The products are not authorized for use in safety-critical applications without RECOM's explicit written consent. A safety-critical application is an application where a failure may reasonably be expected to endanger or cause loss of life, inflict bodily harm or damage property. The applicant shall indemnify and hold harmless RECOM, its affiliated companies and its representatives against any damage claims in connection with the unauthorized use of RECOM products in such safety-critical applications.

Mouser Electronics

Authorized Distributor

Click to View Pricing, Inventory, Delivery & Lifecycle Information:

RECOM:

<u>REM1-0505S REM1-1205S REM1-053.3S REM1-123.3S REM1-3.305S REM1-3.312S REM1-243.3S REM1-</u>
0512S REM1-153.3S REM1-1505S REM1-2405S REM1-3.33.3S