5-2057361-1 ✓ ACTIVE



STRADA

TE Internal #: 5-2057361-1

PCB Mount Receptacle, Vertical, Board-to-Board, 259 Position, 3.04 mm / 6.09 mm [.12 in / .24 in] Centerline, Gold, Through Hole -

Press-Fit

View on TE.com >



Connectors > PCB Connectors > PCB Headers & Receptacles



PCB Connector Assembly Type: PCB Mount Receptacle

PCB Mount Orientation: Vertical Connector System: Board-to-Board

Number of Positions: 259

Centerline (Pitch): 3.04 mm, 6.09 mm [.12 in, .24 in]

Features

Product Type Features

PCB Connector Assembly Type	PCB Mount Receptacle
Connector System	Board-to-Board
Sealable	No
Connector & Contact Terminates To	Printed Circuit Board
Configuration Features	
Pairs per Column	8
Number of Power Positions	0
Number of Pairs	80
Number of Loaded Positions	259
Stackable	Yes
Number of Signal Positions	8
PCB Mount Orientation	Vertical
Number of Positions	259
Board-to-Board Configuration	Parallel
Electrical Characteristics	
Dielectric Withstanding Voltage (Max)	750 VAC
Insulation Resistance	1000 ΜΩ

100 Ω

Impedance



Operating Voltage	250 VAC
Signal Characteristics	
Data Rate	16 Gb/s
Body Features	
Primary Product Color	Black
Contact Features	
PCB Contact Termination Area Plating Material Thickness	.5 – 2.54 μm[19.685 – 100 μin]
Contact Layout	Staggered
Mating Tab Width	.69 mm[.027 in]
Mating Tab Thickness	.41 mm[.015 in]
PCB Contact Termination Area Plating Material Finish	Matte
PCB Contact Termination Area Plating Material	Tin
Contact Base Material	Copper Alloy
Contact Mating Area Plating Material	Gold
Contact Mating Area Plating Material Thickness	.076 μm[2.99212 μin]
Contact Type	Socket
Contact Current Rating (Max)	1.5 A
Termination Features	
Rectangular Termination Post & Tail Thickness	.15 mm[.005 in]
Rectangular Termination Post & Tail Width	.43 mm[.016 in]
Termination Post & Tail Length	1.47 mm[.057 in]
Termination Method to PCB	Through Hole - Press-Fit
Mechanical Attachment	
Mating Retention	With
Mating Alignment	With
PCB Mount Retention	Without
PCB Mount Alignment	Without
Connector Mounting Type	Board Mount
Housing Features	
Centerline (Pitch)	3.04 mm, 6.09 mm[.12 in][.24 in]
Housing Material	LCP (High Temp Thermoplastic)
Dimensions	



Connector Height	4.49 mm[.177 in]
Stack Height	28 mm[1.102 in]
PCB Thickness (Recommended)	.06 mm[.8 in]
Usage Conditions	
Operating Temperature Range	-55 – 85 °C[-67 – 185 °F]
Operation/Application	
Assembly Process Feature	None
Circuit Application	Power & Signal
Industry Standards	
UL Flammability Rating	UL 94V-0
Packaging Features	
Packaging Quantity	32

Package

Product Compliance

Packaging Method

For compliance documentation, visit the product page on TE.com>

EU RoHS Directive 2011/65/EU	Compliant
EU ELV Directive 2000/53/EC	Compliant
China RoHS 2 Directive MIIT Order No 32, 2016	No Restricted Materials Above Threshold
EU REACH Regulation (EC) No. 1907/2006	Current ECHA Candidate List: JUNE 2024 (241) Candidate List Declared Against: JUNE 2024 (241) Does not contain REACH SVHC
Halogen Content	Low Bromine/Chlorine - Br and Cl < 900 ppm per homogenous material. Also BFR /CFR/PVC Free
Solder Process Capability	Not applicable for solder process capability

Product Compliance Disclaimer

This information is provided based on reasonable inquiry of our suppliers and represents our current actual knowledge based on the information they provided. This information is subject to change. The part numbers that TE has identified as EU RoHS compliant have a maximum concentration of 0.1% by weight in homogenous materials for lead, hexavalent chromium, mercury, PBB, PBDE, DBP, BBP, DEHP, DIBP, and 0.01% for cadmium, or qualify for an exemption to these limits as defined in the Annexes of Directive 2011/65/EU (RoHS2). Finished electrical and electronic equipment products will be CE marked as required by Directive 2011/65/EU. Components may not be CE marked. Additionally, the part numbers that TE has identified as EU ELV compliant have a maximum concentration of 0.1% by weight in homogenous materials for lead, hexavalent chromium, and mercury, and 0.01% for cadmium, or qualify for an exemption to these limits as defined in the Annexes of Directive 2000/53/EC (ELV). Regarding the REACH Regulation, the information TE provides on SVHC in articles for this part number is based on the latest European Chemicals Agency (ECHA) 'Guidance on

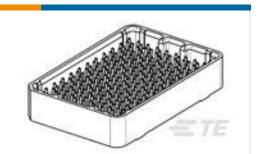


requirements for substances in articles' posted at this URL: https://echa.europa.eu/guidance-documents/guidance-on-reach

Compatible Parts



TE Part # 9-2057360-2 STRADA MESA,HD,ST,080,000,00,SN, N,42



TE Part # 5-2057360-9 STRADA MESA,HD,ST,080,000,00,SN, N,09



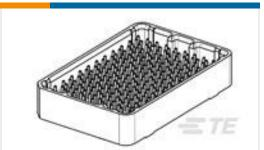
TE Part # 6-2057360-9 STRADA MESA,HD,ST,080,000,00,SN, N,19



TE Part # 7-2057360-3 STRADA MESA,HD,ST,080,000,00,SN, N,23



TE Part # 7-2057360-5 STRADA MESA,HD,ST,080,000,00,SN, N,25



TE Part # 7-2057360-8 STRADA MESA,HD,ST,080,000,00,SN, N,28



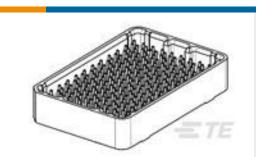
TE Part # 9-2057360-0 STRADA MESA,HD,ST,080,000,00,SN, N,40



TE Part # 1-2057360-9 STRADA MESA,HD,ST,080,000,00,PB, N,19



TE Part # 2-2057360-3 STRADA MESA,HD,ST,080,000,00,PB, N,23



TE Part # 2057360-9 STRADA MESA,HD,ST,080,000,00,PB, N,09



TE Part # 4-2057360-0 STRADA MESA,HD,ST,080,000,00,PB, N,40



N,27

Customers Also Bought



TE Part #1888247-1 20 POS SMT CONN, SFP/SFP+, 30A



TE Part #1888653-5 2X1 OFFSET ST/JK WITH LEDS



TE Part #1734035-2 MINI USB, TYPE B, R/A, SMT




TE Part #223956-1 STV ERMZUB FUEHRUNGSBOLZEN J * M 1 * * *











TE Part #1-1825027-2 FSMRA4JHA04=R/A,TACT PB SW,260

Documents

CAD Files

Customer View Model

ENG_CVM_CVM_5-2057361-1_A.2d_dxf.zip

English

3D PDF

3D

Customer View Model

ENG_CVM_CVM_5-2057361-1_A.3d_igs.zip

English

Customer View Model

ENG_CVM_CVM_5-2057361-1_A.3d_stp.zip

English

By downloading the CAD file I accept and agree to the **Terms and Conditions** of use.

Product Specifications

Application Specification

English