Ren L	
man-	2.74
P++ 1111 [G	114* 12
with	Si thinking
3 300 000	PARALLEI

PST-960 Series

Specifications



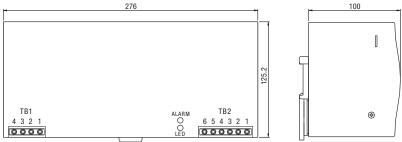
Features:

- Three-Phase AC 340 ~ 550V wide range input
- High efficiency 91% and low dissipation
 Protections: Short Circuit / Overload / Over Voltage / Overtemperature
- Optional parallel function(1+1)
- Cooling by free air convection
- DIN rail mountable
- UL 508(industrial control equipment) approved
 EN61000-6-2(EN50082-2) industrial immunity level
- 100% full load burn-in test
- 3 year warranty

OUTPUT	Cat. No.	PST-96024 / PST-960P24*	PST-96048 / PST-960P48*
	DC VOLTAGE	24V	48V
	RATED CURRENT	40A	20A
	CURRENT RANGE	0 ~ 40A	0 ~ 20A
	RATED POWER	960W	960W
	RIPPLE & NOISE (max)	80mVp-p	80mVp-p
			using a 12 twisted pair-wire terminated with a 0.1μ F & 47μ F parallel capacitor.
	VOLTAGE ADJ. RANGE	$24 \sim 28V$	$48 \sim 55V$
	VOLTAGE TOLERANCE	±1.0%	±1.0%
	VOEIAUE TOEETANGE	Tolerance: includes set up tolerance, line	
	LINE REGULATION	±0.5%	±0.5%
		±0.5%	±0.5%
NBUT			
NPUT	SETUP, RISE, HOLD UP TIME	200ms, 60ms, 14ms / 400VAC 200r	ns, 60ms, 30ms / 500VAC at full load
	VOLTAGE RANGE	Three Phase 340 \sim 550VAC (Dual Phase	operation possible in connecting L1, L3, FG)
			inder certain derating to output load. Please refer to the derating curves for detail
	FREQUENCY RANGE	47 ~ 63Hz	
	EFFICIENCY (Typ.)	91%	92%
	AC CURRENT	2A / 400VAC; 1.6A / 500VAC	
	INRUSH CURRENT (Typ.)	COLD START 50A	
PROTECTION	LEAKAGE CURRENT	\leq 3.5 mA / 530VAC	
	OVERLOAD	105 ~ 125% rated output power	
	OVEREOND		t down overvoltage after 3 sec., re-power on to recover
	OVERVOLTAGE	$30 \sim 36V$	$59 \sim 66V$
	OVENVOEIAGE	Protection type: Shut down overvoltage, re-power on to	
	OVERTEMPERATURE	$110^{\circ}\text{C} \pm 5^{\circ}\text{C}$ (TSW1) detect on heat sink	
	OVENTEINFERATORE	()	•
		$85^{\circ}C \pm 5^{\circ}C$ (TSW2) detect on heat sink of	•
ENVIRONMENT		Protection type: Shut down overvoitage, i	recovers automatically after temperature goes down
	WORKING TEMP.	$-20 \sim +60^{\circ}$ C (Refer to output load derating	ng curve)
	WORKING HUMIDITY	20 ~ 90% RH non-condensing	- /
	STORAGE TEMP., HUMIDITY	-40 ~ +85°C, 10 ~ 95% RH	
	TEMP. COEFFICIENT	±0.03% / °C (0 ~ 50°C)	
	VIBRATION	10 ~ 500Hz, 2G 10min./1cycle, 60 min. e	each long X.Y. 7 axes
SAFETY & EMC	MOUNTING	Compliance to IEC60068-2-6	
DAFETT & EIVIC		•	
	SAFETY STANDARDS	UL508	
		EN60950-1 compliant	
		UL60950-1	
	WITHSTAND VOLTAGE	I/P-0/P: 3KVAC I/P-FG: 1.5KVAC 0/F	P-FG: 0.5KVAC
	ISOLATION RESISTANCE	I/P-0/P, I/P-FG, 0/P-FG: 100M 0hms / 50	0VDC (25°C; 70% RH)
	EMI CONDUCTION & RADIATION	Compliance to EN55011 (CISPR11), EN5	5022 (CISPR22), EN61204-3 Class B
	HARMONIC CURRENT	Compliance to EN61000-3-2,-3	
	EMS IMMUNITY	Compliance to EN61000-4-2,3,4,5,6,8,1	1; ENV50204; EN61204-3; EN61000-6-2; (EN50082-2),
		heavy industry level; criteria A	
			ill installed into a final equipment. The final equipment must be re-confirmed
		that it still meets EMC directives.	
OTHERS			
OTHERS	MTDE		n
OTHERS	MTBF	122.5K hrs min. MIL-HDBK-217K (25°C	
OTHERS	DIMENSION	276x125.2x100mm (WxHxD)	;)
OTHERS		276x125.2x100mm (WxHxD) 3.3Kg; 4pcs / 14.2Kg / 1.14CUFT) at 400VAC input, rated load and 25°C of ambient temperature.

*Special order required.

Mechanical Specification

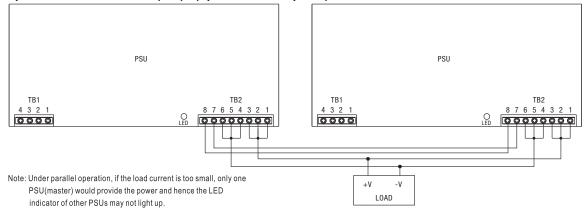


TB1 Terminal Pin. No Assignment Pin No. Assignment AC/L1 AC/L2 2 3 AC/L3 FG⊕ 4

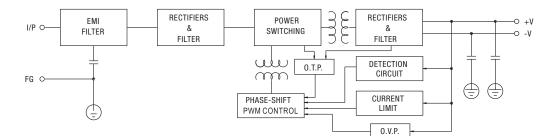
TB2 Terminal Pin. No Assignment

Pin No.	Assignment
1,2,3	DCOUTPUT+V
4,5,6	DCOUTPUT - V
7	P (Current Share)
8	Parallel Only

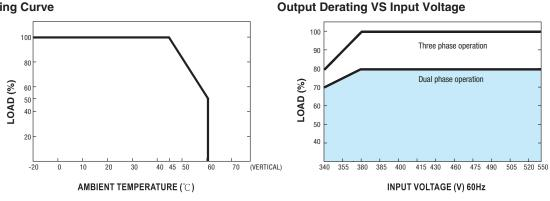
Optional Parallel Function (1+1) - (Special order required)



Block Diagram



Derating Curve



Note: All dimensions are in millimeters, to convert to inches multiply by 0.03937.