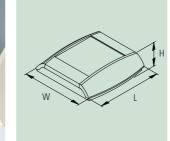




Off-white, RAL 9002







# THE PRODUCT

You can hardly present your communication and network components in a more attractive way.

The new DIATEC is an attractive eye-catcher in your direct living and working environment. But this innovative range of cases also offers many functional benefits.

All details are designed to match each other perfectly. Depending on requirements, different equipment options and connections are possible.

# **YOUR ADVANTAGE**

Modern, flat enclosure design, ideal for table top and wall-mounting applications.

Plain, recessed area on the bottom part for installation and protection of interfaces, screwed cable glands, plug-in connections etc.

Easy, invisible wall-mounting.

Recessed operating area for the protection of the membrane keyboards and operating elements.

Hinged lid in case colour or transparent for covering the dialogue zone as accessory.

Alternatively without/with battery operation for 2 x 1.5 V mignon-cells (AA) or 1 x 9 V flat battery (PP3).

Separate slot-in panels can be used as interior partitions, for example to guard the electronics when changing batteries.

# **APPLICATIONS**

Systems for data collection on the job.

Access and security controls. Peripheral equipment for computers, data system engineering.

Measuring and controlling.

Medical field and laboratory technology.

# **PROTECTION CLASS IP 40**

| MAX. SIZE OF PCB |                            |                        |  |  |  |  |  |
|------------------|----------------------------|------------------------|--|--|--|--|--|
| DIATEC           | L x W in mm<br>bottom part | top part               |  |  |  |  |  |
| S<br>M           | 120 x 180<br>180 x 180     | 120 x 180<br>180 x 180 |  |  |  |  |  |

### www.okw.com

28

detailed drawings see our website

Subject to technical modification without notice. Typographical and other errors do not justify any claim for damages. Stand: 12/05 e Copyright © 2005 OKW Gehäusesysteme GmbH, Buchen/Germany

# DIATEC

# **INFO-BOX**

## **Innovative technology**

The bottom part can be mounted directly on the wall. It is secured either using elongated holes or by the corners of the case. A particular advantage is the separation of the electronics area using optional slot-in panels. This allows the complete pre-assembly of the electronics unit. The technician on site only has to mount the unit on the wall and connect up the relevant leads. Connection can be effected from the left and/or from the righthand side. The actual case does not have to be opened to do this, only the snap-on side trims. If required, the trims can also be locked, thus preventing unauthorised access.











DIATEC

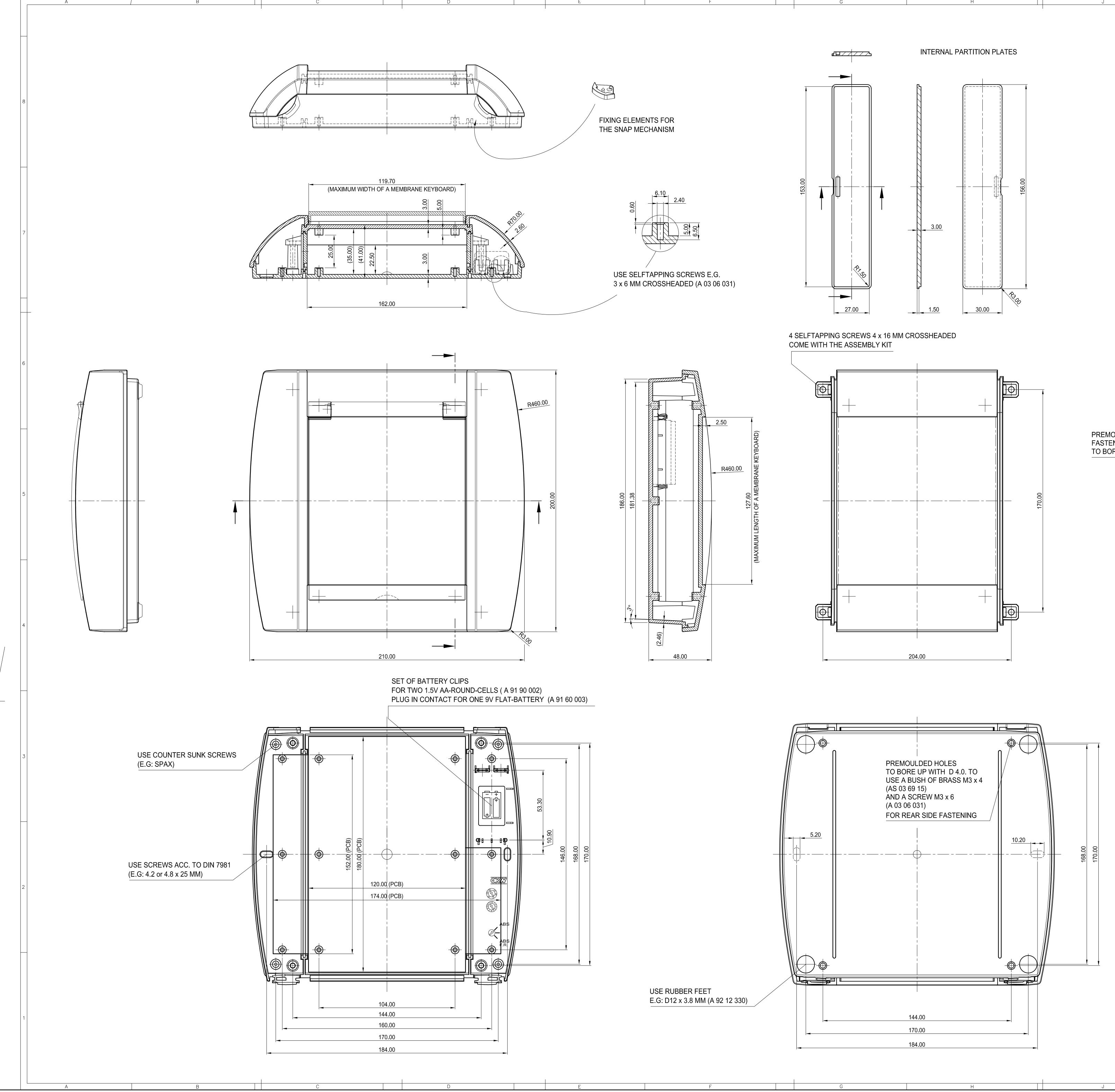
DIATEC

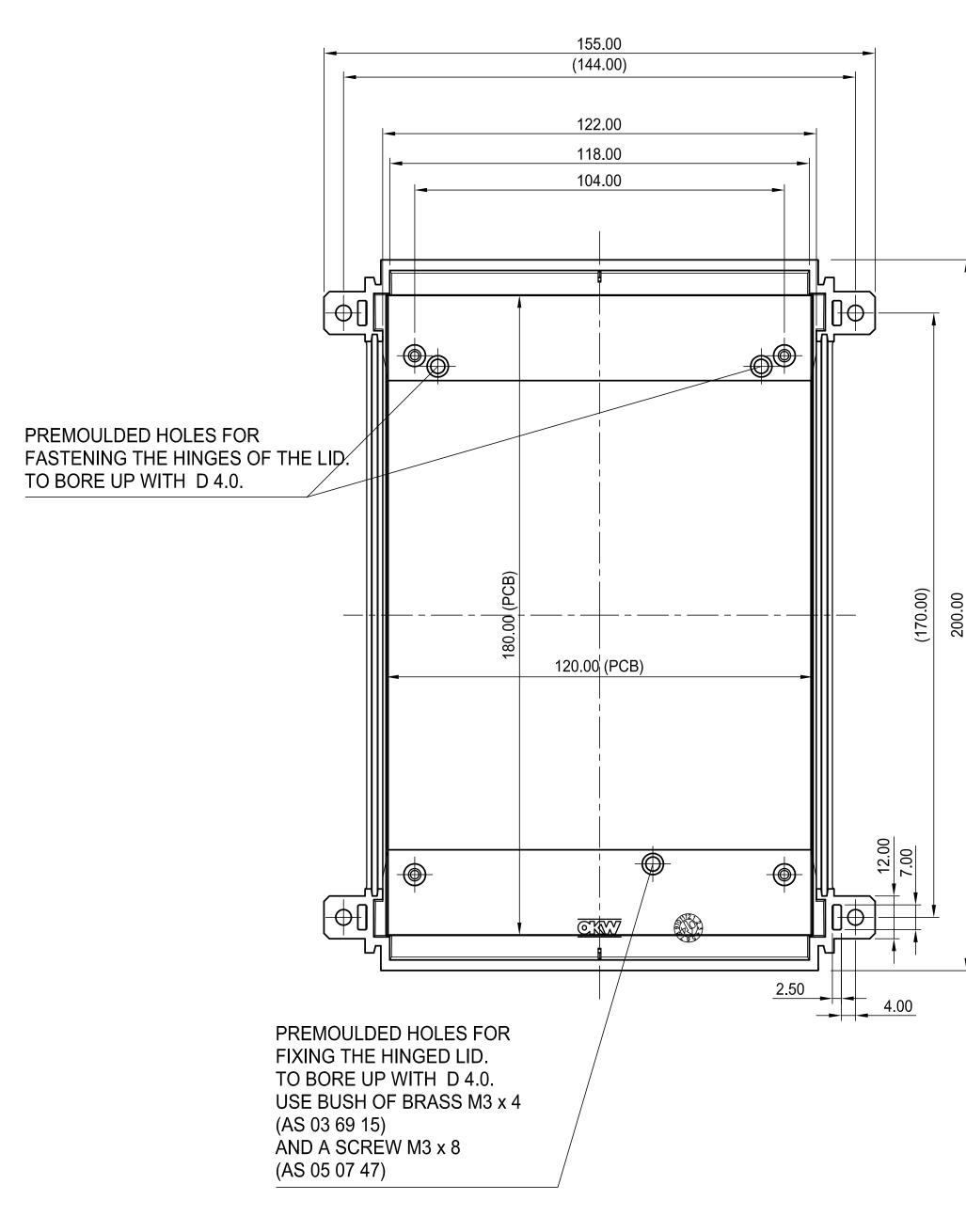
| ENCLOSURES*' |                    |     |          |                        |                |             |  |
|--------------|--------------------|-----|----------|------------------------|----------------|-------------|--|
| DIATEC       | Outside dim. in mm |     | m. in mm | Equipment (dim. in mm) | Material       | Part-No.    |  |
|              | L                  | W   | H        | max. dim. keypad       |                |             |  |
| S            | 200                | 210 | 48       | 127.60 × 119.70        | ABS (UL 94 HB) | A 90 93 107 |  |
| М            | 200                | 270 | 48       | 127.60 × 179.60        | ABS (UL 94 HB) | A 90 94 107 |  |

| ACCESSORIES            |                         |  |  |             |  |  |  |
|------------------------|-------------------------|--|--|-------------|--|--|--|
| Article                | For enclosure<br>DIATEC | Version / Application  | Part-No.<br>ABS, off-white PC, transparent |             |  |  |  |
| ① Hinged lid           | S                       | 2 mounting holes ø 4.2 mm necessary, 1 set                           | A 91 93 127                                | A 91 93 121 |  |  |  |
|                        | М                       | 2 mounting holes ø 4.2 mm necessary, 1 set                           | A 91 94 127                                | A 91 94 121 |  |  |  |
| ② Slot-in panel        | S, M                    | ABS, off-white, 156 x 30 x 3 mm, 1 pc                                | A 91 94 007                                |             |  |  |  |
| ③ Set of battery clips | S, M                    | tin-plated, for 2 x 1.5 V mignon cells (AA)                          | A 91 90 002                                |             |  |  |  |
| ④ Plug-in contact      | S, M                    | for one 9 V flat battery (PP3)                                       | A 91 60 003                                |             |  |  |  |
| S Non-slip pads        | S, M                    | transp., self-adhesive, ensure reliable desk-top positioning, 1 pair | A 92 12 330                                |             |  |  |  |
| Self-tapping screw     | S, M                    | ø 3 x 6 mm, for mounting PCBs, 1 pc                                  | A 03 06 031                                |             |  |  |  |



\*1 Supply: Each 1 bottom and top part, each 1 trim left and right side incl. 2 locking elements, assembly kit.





K

L

K

🖗 Z (PZ1) 
 Informationskopie
 Copy for Information
 Bearb. am:
 11.05.04

 wird nicht aktualisiert
 will not be updated
 Ersteller:
 Both
Toleranzen  $\oplus$   $\vdash$ DIN 16901 T130 Zeichnungsart Technische Änderungen vorbehalten. Irrtümer und Druckfehler begründen keinen Anspruch auf Schadenersatz. Wichtige Einbau-maße bitte direkt mit dem aktuellen Produkt abstimmen. DIN 6 Teil 2 his document contains proprietary information of OKW Gehausesysteme GmbH nd is tendered subject to the conditions that the information be retained in confidence of be reproduced or copied and not be used or incorporated in any product. Subject to technical modification without prior notice. Typographical and other errors do not justify any claim for damages. All dimensions should be verified using an actual moulded part. 1:1 DIATEC S COMPLETE ENCLOSURE G E H Ä U S E S Y S T E M E Sous reserve de modifications techniques. Toute erreur ou faute d'impression ne justifie aucune demande d'indemnisation. Nous A9093\*\*\* prions les clients de verifier les dimensions des composants avec 
 Für dieses Dokument behalten wir uns alle Urheberrechte vor. Es darf auch auszugsweise weder vervielfältigt noch Dritten in irgendeiner Form zugänglich gemacht werden.
 Dateiname: 00006450
les boitiers avant le montage.

М

М