Product data sheet

Power connectors



Product description M25 Male cable connector, Contacts: 5, 5.0-8.0 mm, shieldable, solder, IP40

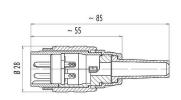
Area series 691
Part no. 09 0037 00 05

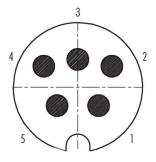
Illustration

Scale drawing

Contact arrangement (Plug-in side)







You can find the assembly instructions on the next page.

Technical data

General features

Part no.	09 0037 00 05
Connector design	Male cable connector
Version	Connector pin straight
Connector locking system	screw
Termination	solder
Degree of protection	IP40
Cross-sectional area	1.50 mm ² / AWG 16
Cable outlet	5.0-8.0 mm
Temperature range from/to	-40 °C / 85 °C
Mechanical operation	> 500 Mating cycles
Weight (g)	41.55
Customs tariff number	85369010
Country of Origin	DE

Electrical parameters

Rated voltage	250 V
Rated impulse voltage	2500 V
Rated current	10.0 A
Insulation resistance	$\geq 10^{10} \Omega$
Pollution degree	1
Overvoltage category	II
Insulating material group	III
EMC compliance	shieldable
Shield connection	Cable clamp and soldering lug

Product data sheet

Power connectors



M25 Male cable connector, Contacts: 5, 5.0-8.0 mm, shieldable, solder, IP40 Product description

Area Part no. series 691 09 0037 00 05

Material

Housing material	GD-AL eloxiert
Contact body material	PBT (UL94 V-0)
Contact material	CuZn (brass)
Contact plating	Ag (silver)
REACH SVHC	None (No pollutants)
SCIP number	SCIP-number not available

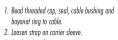
Classifications

eCl@ss 11.1 27-44-01-09 ETIM 9.0 EC003569

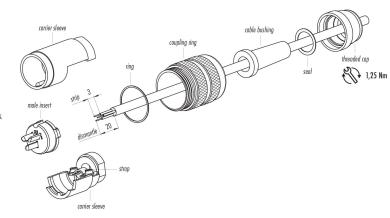
Declarations of conformity

2014/35/EU (EN 60204-1:2018;EN 60529:1991) Low Voltage Directive

Assembly instructions



- 3. Bead carrier sleeve.
- 4. Dismantle cable, strip and connect single wires.
- 5. Mount male insert on carrier sleeve and screw the cable to the strap.
- 6. Fit the upper carrier sleeve.
- Bead ring and coupling ring and screw on with threaded cap.



Product data sheet

Power connectors



Product description M25 Male cable connector, Contacts: 5, 5.0-8.0 mm, shieldable, solder, IP40

Area series 691 Part no. 09 0037 00 05

Security notices

The connector must not be plugged or unplugged under load. Non-observance and improper use can result in personal injury.

The connectors have been developed for applications in plant engineering, control and electrical equipment construction. The user is responsible for checking whether the connectors can also be used in other areas of application.

To protect against unintentional opening of the connector, the thread between the housing and the connector head must be secured with a suitable cyanoacrylate adhesive when used in circuits with voltages dangerous to the touch. This does not apply to connectors used in SELV and PELV circuits according to IEC 61140 (EN 61140, VDE 0140-1).

Connectors which are used in circuits with voltages dangerous to the touch may only be installed and used by, or under the supervision of, persons with electrical engineering training, taking into account the applicable regulations and standards.