DEWALT

EXPRESS NAIL CEILING CLIP

- Express nail with eye for lightweight applications in concrete and masonry
- The nail sleeve is hammered in and expands its entire length in the hole

SUITABLE BASE MATERIALS














			>> Ø		1	
Cat No.	Description	Length [mm]	Drill Dia. [mm]	Eye Diameter [mm]	Pack Quantity	Carton Quantity
DFM3130500	Express Nail-Ceiling Clip 8mmx42mm - Zinc Plated	42	8	5	100	800

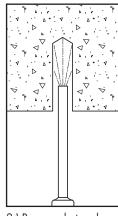
RECOMMENDED LOAD, UNCRACKED 20/25 CONCRETE

	-	•			
Description	h _{nom} [mm]	h1 [mm]	d _f [mm]	N _{rec} [kN]	V _{rec} [kN]
Express Nail Ceiling Clip	18	30	-	0.29	0.29

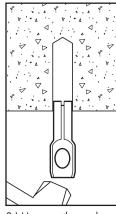
INSTALLATION




 Using the proper drill bit size, drill a hole into the base material to the required depth.



2.) Remove dust and debris from the hole using a hand pump or compressed air.



3.) Hammer the anchor into the hole.



4.) Ensure the anchor is fully driven into the base material. The anchor is pre-expanded and ready for loading.

